


Multifunction digital controllers for air/water units





















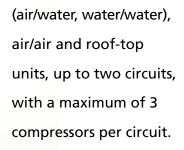
μ**C** sistema

State of the Art technology for powerful, flexible and reliable controllers

μC sistema is the result of CAREL's decades' long experience in the design and production of parametric controllers for HVAC units.

μC sistema is made up of parametric controllers, in both the panel mounted and DIN rail versions, user interfaces, both local and remote, communication interfaces, input/output expansions and electronic expansion valve drivers.

Everything the OEM needs to operate in the HVAC sector with a flexible, cost effective and high performance control system. A wide range of applications can be customised by setting specific parameters, for **chiller/HP appliances**:





















The competitive solution



panel



DIN rail



programming key



built-in display



I/O expansion



remote display



15 I/O



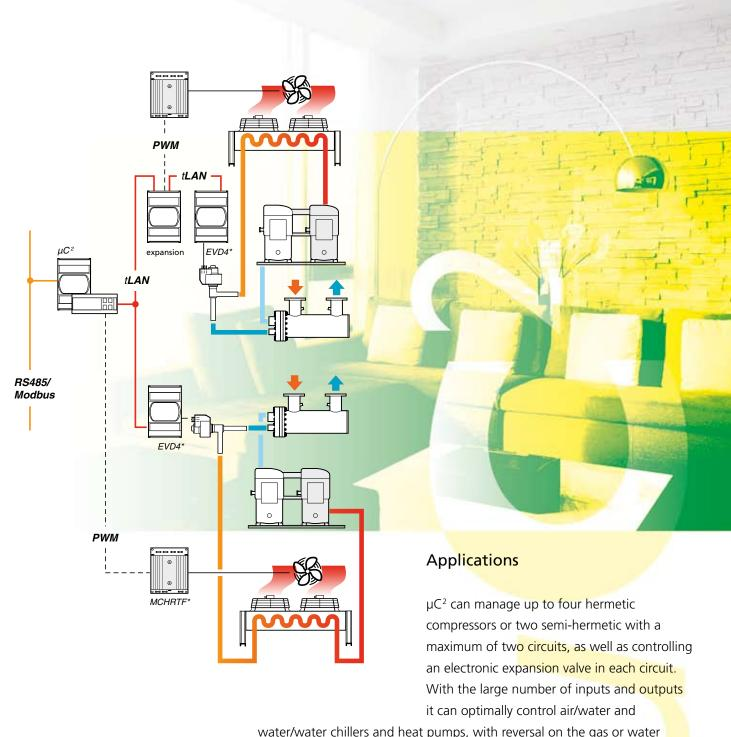
ratiometric inputs



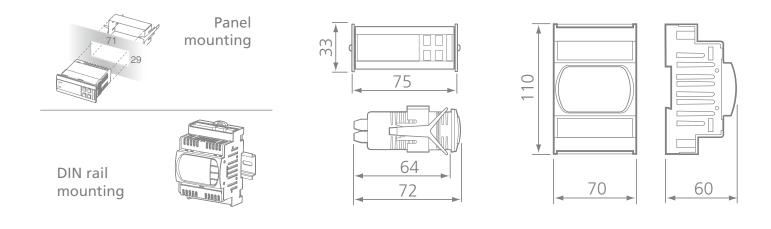
electronic expansion valve The μ C² series is the family of CAREL controllers specifically developed for the management of chillers and heat pumps.

The μC^2 series can be panel or DIN rail mounted, and the wiring is plug-in with Molex® connectors, simplifying and speeding up the assembly of the entire system.

Like the other controllers in the μC sistema, the μC^2 also features technologically advanced functions, such as EEV management, the elimination of the storage tank, etc. which reduce energy consumption and production costs for the OEM.



water/water chillers and heat pumps, with reversal on the gas or water circuit, air- and water-cooled units with and without reverse cycle, air/air, direct cycle and heat pump units.









The evolution



panel



time bands and alarm memory



programming key



built-in display



I/O expansion



remote display



15 I/O



ratiometric inputs



electronic expansion valve μC^2 SE represents the technological evolution of μC^2 series.

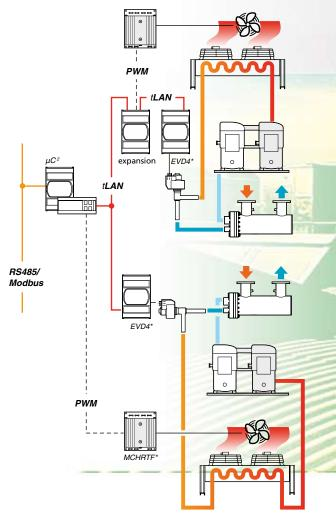
 μ C² SE controller in fact features a microprocessor with RISC technology and optional real time clock, ensuring top-of-the-range performance and user friendliness.

 μ C² SE series is available in the panel mounting version, and the wiring is plug-in with Molex® connectors, reducing dimensions, simplifying and speeding up installation.

Features

In addition to the already complete functions of μC^2 , the Second Edition version comes with other innovative functions for simpler and more advanced control of the units. Functions relating to the RTC, such as time bands for low noise operating mode, or for logging the alarms.

Self-diagnostics, auto-tuning and smart defrost functions for optimising the maintenance of the unit and reducing running costs.



Applications

μC² SE can manage up to four hermetic compressors or two semi-hermetic with a maximum of two circuits, as well as controlling an electronic expansion valve in each circuit.

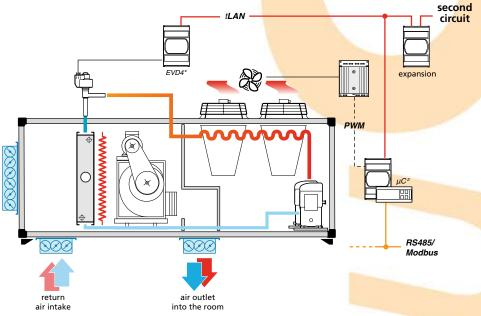
Chiller/HP

With the large number of inputs and outputs it can optimally control air/water and water/water chillers and heat pumps, with reversal on the gas or water circuit, air- and water-cooled units with and without reverse cycle, air/air, direct cycle and heat pump units.

Roof-top

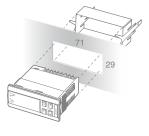
 μ C² SE can manage roof-top units with 2 compressors per circuit, up to a maximum of 2 circuits, as well as controlling an electronic expansion valve in each circuit.

Through the room terminal it can manage functions outside air intake such as humidification, dehumidification and automatic change-over. It can also manage freecooling by temperature with three-point control.

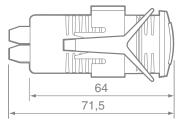


33

75













DIN rail



time bands and alarm memory



datalogging



programming key.



send SMS



multi-language



remote display



48 I/O



ratiometric inputs



electronic expansion valve

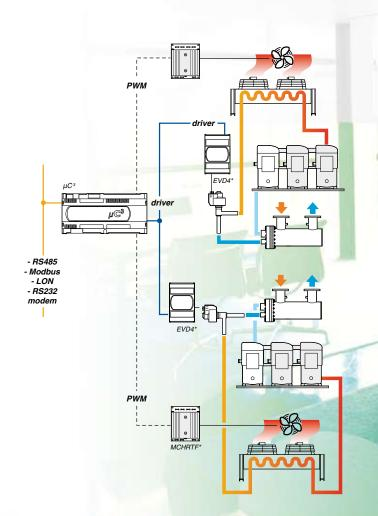
The top of range!

The μ C³ series is the top-of-the-range in μ C sistema. It has been designed to satisfy the most demanding and important manufacturers in the field who require increasingly high performance and competitive products.

The μ C³ series can be installed with or without the DIN case, the wiring is plug-in with Molex® connectors. The case, strongly recommended, guarantees a high level of mechanical protection, reduces the risk of electrostatic discharges and reduces the assembly times for the entire system.

Features

 μ C³ introduces advanced functions such as smart defrost, auto-tuning to optimise the management of the evaporator, self-diagnostics for early warning of the decline in the performance of the unit, etc., all with the focus on energy savings and reducing the maintenance and running costs of the unit.



Applications

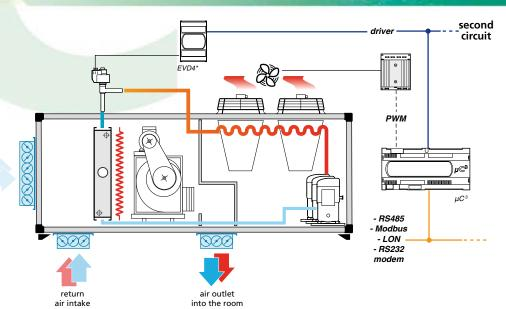
μC³ can manage up to six hermetic compressors or two semi-hermetic compressors in a maximum of 2 circuits, with the possibility to control one electronic expansion valve per circuit.


Chiller/HP

With the large number of inputs and outputs it can optimally control air/water and water/water chillers and heat pumps, with reversal on the gas or water circuit, air- and water-cooled units with and without reverse cycle, air/air, direct cycle and heat pump units.

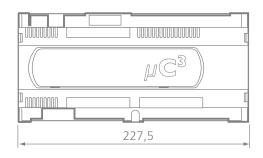
Roof-top

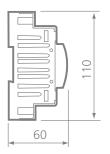
roof-top units with and without freecooling by temperature and enthalpy. Based on the information received from the room terminal, μC³ can manage automatic change-over, as well as the humidification and dehumidification functions.

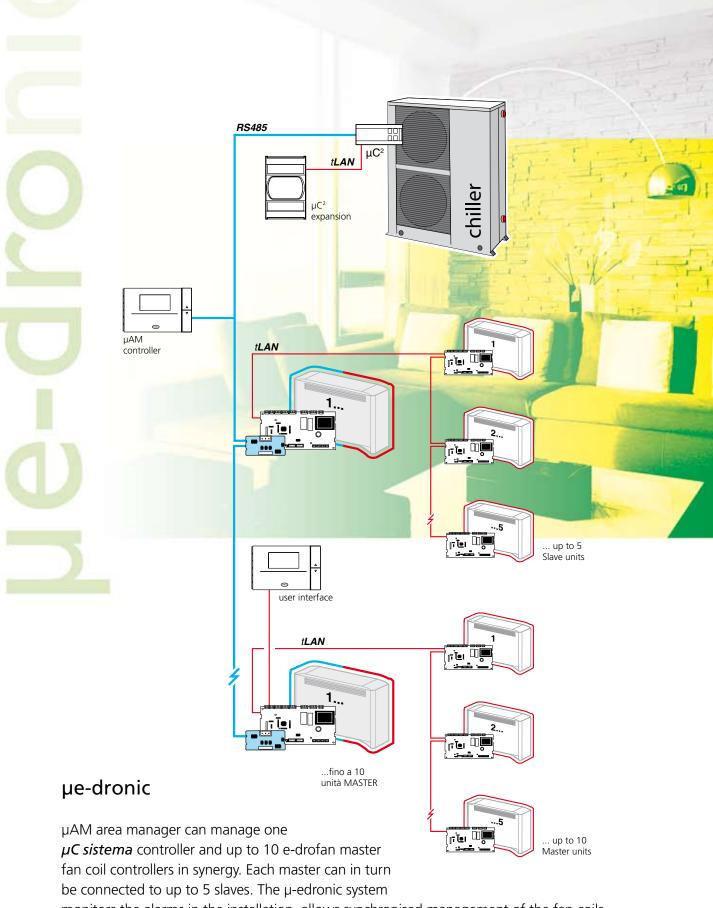




DIN rail mounting







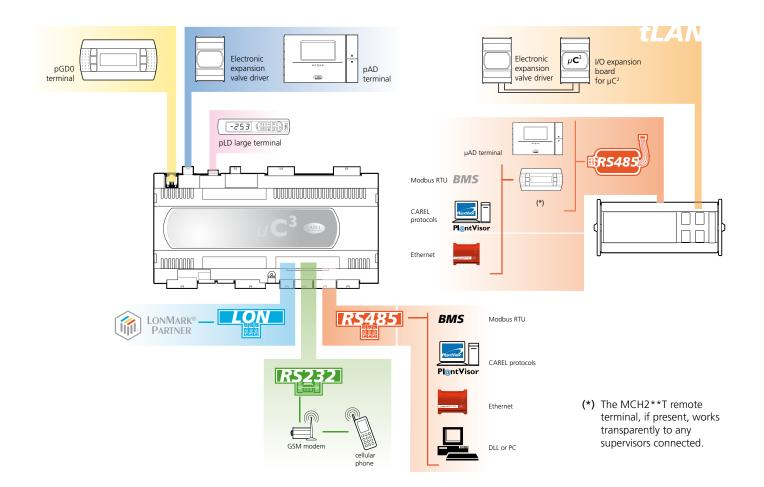
monitors the alarms in the installation, allows synchronised management of the fan coils, and implements energy-saving strategies according to the measured load and the temperature and humidity in the room.

Connectivity

 μ C sistema offers a range of communication interfaces. All the controllers, from the μ C³ to the μ C², are compatible with the CAREL protocol (PlantVisor) and Modbus® RTU, for third party BMS systems.

In addition, DLLs (Dynamic Link Libraries) are available to developers and Systems Integrators for integrating communication via the CAREL protocol into third party systems, without needing direct knowledge of the protocol.

Likewise, connection to internet/intranet networks is available via the WebGATE gateway over EthernetTM 10 Mb/s. In particular, μC³ can be connected, as an alternative to the RS485, to an RS232 board for managing a GSM modem and consequently exchanging SMS messages, or a LON board for connection to LonWorksTM supervisory systems.





μC³ offers 3 types of different interfaces, one for residential/light commercial applications and installation in the room, one more complete graphic interface, also used as a remote service terminal for the complete management of the unit, or alternatively price competitive LED display that can be installed on the unit.

pGDº is a more sophisticated graphic
 LCD for panel mounting, installation on the unit, or remote wall-mounting, for the complete control of the unit.
 Access divided by level and complexity via password, the availability of multiple languages and the use of icons make the pGDº an excellent hand-held instrument for servicing and setting up the unit.

pLD is a simple and competitive LED display with function buttons for installation on the unit, displaying the main variables and allowing access to the main unit configuration parameters.



interfaces in addition to the built-in

LED display, one simple-to-use model

for residential or smaller commercial

applications and with installation

in the room, featuring a built-in

 μAD , an LCD with icons for remote wall-mounting in the room as a simple user interface, with built-in temperature or temperature plus humidity sensor and time band management, for use in residential or smaller commercial services applications.

Terminals pLD local terminal pAD room terminal µAD room terminal pGD remote terminal MCH2**T remote terminal µAM area terminal

sensor, the other a more complete graphic model, used for the complete management of the unit from remote.

default

Options



Single-phase fan speed control board

MCHRTF**** phase control boards are used to control of the speed

of the condenser fans; 2-4-6-8-12 A, 230 Vac single phase versions are available.



I/O expansion

This device allows μC^2 and μC^2 SE to manage the second refrigerant circuit on chillers, heat pumps and condensing units with up to 4 hermetic

compressors or 2 semi-hermetic compressors with extra 15 I/O.



Three-phase fan speed control board

FCS series devices are electronic voltage controllers that use phase control to vary the output voltage

supplied to the load according to an input control signal. CAREL FCS devices can control asynchronous axial motors (defluxed and class H), for example fans, pumps, mixers, etc.



Programming key

The programming key can be connected to the μ C sistema controllers to copy the complete set of control parameters. The controller does not need to be powered on during the parameter upload or download operations.



Electronic expansion valve driver - EVD4

EVD4 driver for electronic expansion valves with stepper motor is an electronic controller that manages the expansion in a refrigerant circuit. EVD4 driver can be connected via serial line to μC sistema

controllers. The condensing pressure probe must be connected to the controller, which then sends the reading to the driver. The driver also allows the management of the pump down function in the circuit.



Fan ON/OFF control board and PWM / 0 to 10 Vdc (or 4 to 20 mA) conversion board

The CONVONOFFO modules are used for the ON/OFF control of the condenser fans.
The control relay features a switchable power rating

of 10 A at 250 Vac in AC1 (1/3 HP inductive). The CONV0/10A0 modules convert the PWM signal from μ C^{2/3} to a standard 0 to 10 Vdc (or 4 to 20 mA) signal.



Ratiometric pressure probe

μC sistema allows the connection of the new ratiometric pressure probes (0.5 to 4.5 V signal). Reliable, high performance and cost competitive.

Hardware features	μC³	μC² SE	μC²	μC² exp.
Real Time Clock	0	0		
EVD4* driver connection for E ² V	0	0	0	0
Programming key	0	0	0	
Built-in display		•	•	
Remote display	0	0	0	
I/O expansion		0	0	
Alarm log	0	0		
Variable value logging	0			
CAREL protocol - Modbus® RTU	•	•	•	
RS485 connection	0	0	0	
RS232/SMS connection	0			
LON FTT10 connection	0			
Number of analogue inputs	10	4	4	4
Ratiometric inputs	2	1	1	1
4 to 20 mA inputs	1			
NTC inputs	7	3	3	3
Number of free contact inputs	18	5	5	5
Number of analogue outputs	6	1	1	1
0 to 10 V outputs	4			
PWM outputs	2	1	1	1
Number of digital outputs	14	5	5	5
SPST relay outputs	12	5	5	5
SPDT relay outputs	2			
Index of protection	IP40 / IP00	IP65	IP65 / IP40	IP40
Power supply	24 Vac/dc	24 Vac	24 Vac	
Operating temperature	-10T60 °C	-10T55 °C	-10T55 °C	-10T55 °C
Mounting	DIN rail or open board	panel	panel or DIN rail	DIN rail
Software functions		μC³	μC² SE	μC²
Proportional control with timed logic on water/air return and outlet		•	•	•
P+I control		•		
Step circuit control		3	2	2
Condenser/evaporator control		2 step or mod.	1 step o mod.	1 step or mod.
Part-winding management		•	- (1 = 2) ()	
Solenoid valve control and pump down management Sliding defrost in HP mode		•	• (only E²V)	
Electric heater step as independent antifreeze support for the evaporator		• (2)	● (2)	• (1)
Control and warning of component operating hours		•	•	•
Part load for high pressure in chiller mode		•	•	•
Preventive ventilation when starting with high outside temperatures		•	•	•
Stop compressors due to low outside temperature values		•	•	
Part load for low pressure (HP)		•	•	
Low noise in chiller and HP mode		•	•	
Set point variation and ON/OFF from time band		•	•	
Management of electronic expansion valve drivers		•	•	•
Event logging: alarms with FIFO logic		• (200 alarms)	● (25 alarms)	
Data logging of temperature and evaporation and cond (last 7 days)	densing pressure	•		
Smart key - download logged data to PC		•		
Send alarms by SMS		•		
Auto-tuning		•	•	
Self-diagnostics Self-diagnostics		•	•	
Automatic change-over		•	•	
Smart defrost		•	•	
Programming key		•	•	•

Headquarters

CAREL S.p.A.

Via dell'Industria, 11 - 35020 Brugine - Padova (Italy) Tel. (+39) 0499 716611 - Fax (+39) 0499 716600 carel@carel.it - www.carel.it

Subsidiaries

CAREL Australia Pty Ltd

www.carel.com.au sales@carel.com.au

CAREL China Ltd.

www.carelhk.com sales@carelhk.com

CAREL Deutschland GmbH

www.carel.de info@carel.de

CAREL Export

www.carel.com carelexport@carel.com

CAREL France Sas

www.carelfrance.fr carelfrance@carelfrance.fr

CAREL Italia

www.carel.com carelitalia@carel.com

CAREL Sud America Ltda.

www.carel.com.br carelsudamerica@carel.com.br

CAREL U.K. Ltd.

www.careluk.co.uk careluk@careluk.co.uk

CAREL USA L.L.C.

www.carelusa.com sales@carelusa.com

Affiliated Companies:

CAREL Korea Co. Ltd.

www.carel.co.kr info@carel.co.kr

CAREL (Thailand) Co. Ltd.

www.carel.co.th info@carel.co.th

All trademarks hereby referenced are the property of their respective owners. CAREL is a registered trademark of CAREL S.p.A. in Italy and/or other countries.